

■ **EW819** Eyewash, Wall Mounted, Less Bowl



**Application:** Eyewash for wall mounting. Two GS-Plus™ spray-type spray heads deliver a flood of water for rinsing eyes. Unit is provided without bowl or drain for waste water. Note: Floor drain should be provided underneath unit to prevent accumulation of water on floor.

**Spray Head Assembly:** Two GS-Plus<sup>™</sup> spray heads. Each head has a "flip top" dust cover, internal flow control and filter to remove impurities from the water flow.

**Valve:** 1/2" IPS chrome plated brass stay-open ball valve. Valve is US-made with chrome plated brass ball and PTFE seals.

**Mounting:** Heavy duty aluminum wall bracket with corrosion resistant powder coated finish.

Construction: Polished chrome plated brass.

Supply: 1/2" NPT female inlet.

Sign: ANSI-compliant identification sign.

Quality Assurance: Unit is completely assembled and water

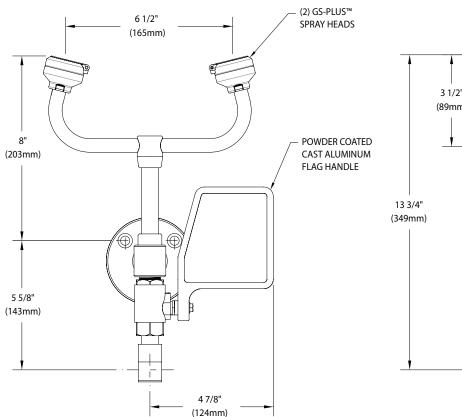
tested prior to shipment.

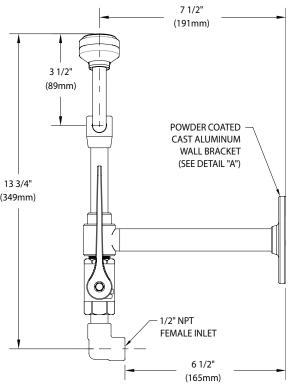
## **Available Options**

- TM6020 Thermostatic mixing valve precisely blends hot and cold water to deliver tepid water as required by ANSI Z358.1-2014. Refer to "Thermostatic Mixing Valves" section for complete technical and product selection information.
- HS Auxiliary hand-held drench hose for rinsing eyes, face or body.



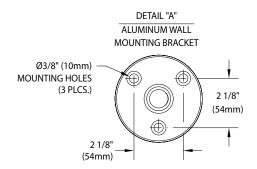
## **EW819** Eyewash, Wall Mounted, Less Bowl





## NOTES:

- EACH GS-PLUS™ SPRAY HEAD HAS A
  "FLIP-TOP" DUST COVER, INTERNAL FLOW
  CONTROL AND FILTER TO REMOVE
  IMPURITIES FROM THE WATER FLOW.
- 2. UNIT SHOULD BE INSTALLED SUCH THAT WATER FLOW PATTERN IS POSITIONED BETWEEN 33" AND 53" ABOVE FLOOR.



THIS SPACE FOR ARCHITECT/ENGINEER APPROVAL

Due to continuing product improvement, the information contained in this document is subject to change without notice. All dimensions are  $\pm$  1/4" (6mm). rev. 0522

Sign Included



